

### Harris County Department of Education

#### Monthly Investment Report

as of January 31, 2019 (unaudited)

Audio Briefing at: <a href="https://www.showme.com/sh/?h=nCszxBo">https://www.showme.com/sh/?h=nCszxBo</a>



#### MONTHLY INVESTMENT REPORT (unaudited) PURPOSE OF REPORT As of January 31, 2019

State compliance with state law, HCDE policy and investment strategy.

Texas Government Code, Section 2256, <u>Public Funds Investment Act</u>; and

HCDE CDA (LEGAL) and CDA (LOCAL), Other Revenues: Investments

Describe investment position at report date.

HCDE Portfolio by Investment Type / PFC Portfolio by Investment Type

State account or fund for each investment asset.

**HCDE Investment Earnings Reports / PFC Investment Earnings Reports** 

 State book and market value for each investment asset at beginning and end of the period.

**HCDE Inventory Report / PFC Inventory Report** 

 Present a summary statement for each pooled fund group, including beginning market value; additions and changes to market value during the period; and ending market value.

**HCDE Inventory Report / PFC Inventory Report** 



### MONTHLY INVESTMENT REPORT (unaudited) INVESTMENT BY FUND BY TYPE As of January 31, 2019

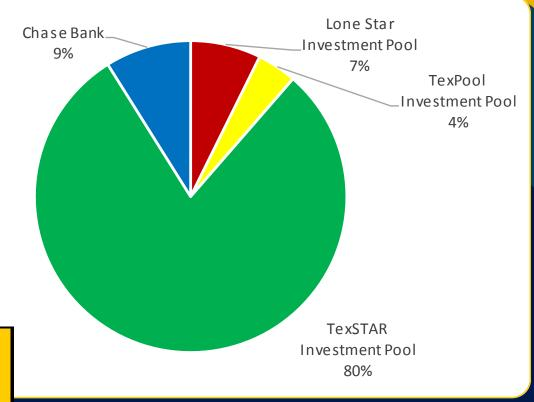
INVESTMENT TYPE	(A)  GENERAL  FUND	(B) TIREMENT LEAVE FUND	(C)  AGENCY FUNDS	(D)  TOTAL HCDE (A)+(B)+(C)	(E ) PUBLIC FACILITY CORPORATION	(F) TOTAL FUNDS (D) + (E)
Lone Star Investment Pool	\$ 2,582,051	\$ -	\$ -	\$ 2,582,051	\$ -	\$ 2,582,051
TexPool Investment Pool	895,535	550,897	-	1,446,432	10,611,299	12,057,731
TexSTAR Investment Pool	28,223,153	-	-	28,223,153	-	28,223,153
Bank - Chase (Cash)	3,109,431	-	41,271	3,150,702	-	3,150,702
Bank of Texas - Investment	-	-	-	-	2,427,736	2,427,736
Totals	\$34,810,171	\$ 550,897	\$ 41,271	\$35,402,339	\$ 13,039,035	\$48,441,374

### MONTHLY INVESTMENT REPORT (unaudited) HCDE PORTFOLIO BY INVESTMENT TYPE

**As of January 31, 2019** 

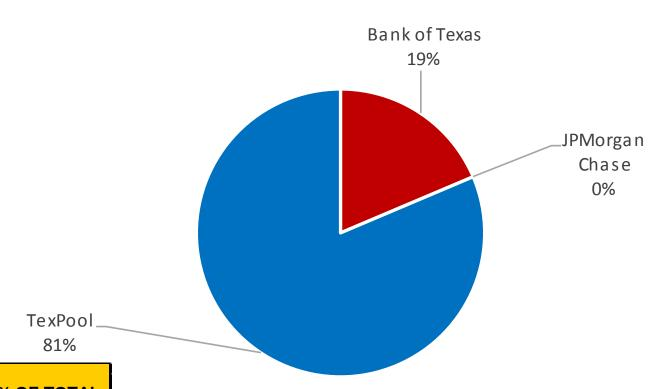
GENERAL FUND INVESTMENT TYPE

Bank Money Market Fund Sweep \$ 3,150,702 9% 100% 91% 100%



#### MONTHLY INVESTMENT REPORT (unaudited) PFC PORTFOLIO INVESTMENT BY TYPE

**As of January 31, 2019** 



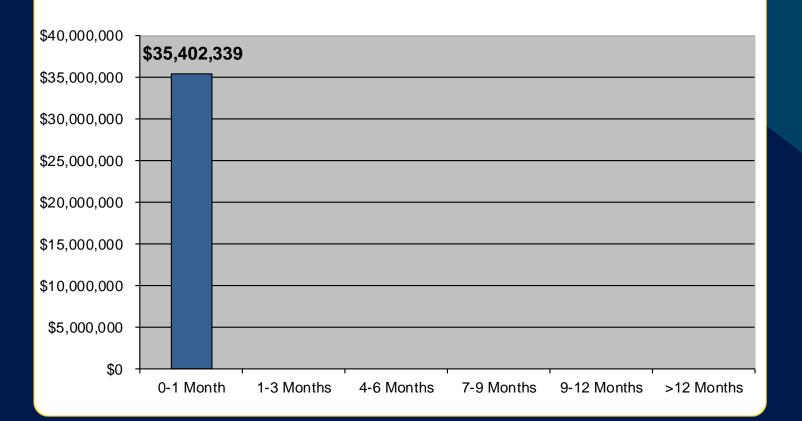
PFC INVESTMENT TYPE	AMOUNT INVESTED	% OF TOTAL
Bank of Texas Funds	2,427,736	18.62%
Bank Money Market Fund Sweep	-	0.00%
TexPool Investment Pools	10,611,299	81.38%
Total	13,039,035	100%

### MONTHLY INVESTMENT REPORT (unaudited) HCDE INVESTMENT PORTFOLIO COMPARISON As of December 31, 2017 and January 31, 2019

	FY 2018	FY 2019	CHANGE FROM A YEAR AGO	% CHANGE
Lone Star Investment Pool	\$ 2,533,337	\$ 2,582,051	\$ 48,714	2%
TexPool Investment Pool	1,419,067	1,446,432	27,365	2%
TexSTAR Investment Pool	23,929,939	28,223,153	4,293,214	18%
Bank - Chase (Cash)	4,125,528	3,150,702	(974,826)	-24%
Total	\$32,007,872	\$35,402,339	\$ 3,394,467	11%
HCDE - Public Facility Corporation	13,238,311	13,039,035	(199,276)	-2%
Totals	\$45,246,183	\$48,441,374	\$ 3,195,191	7%
	-	-	-	

# MONTHLY INVESTMENT REPORT (unaudited) PORTFOLIO INVESTMENT MATURITY As of January 31, 2019

#### HARRIS COUNTY DEPARTMENT OF EDUCATION General Fund Portfolio by Maturity Dates \$35,402,339 as of January 31, 2019



## MONTHLY INVESTMENT REPORT (unaudited) HCDE AND HCDE - PFC PORTFOLIO MARKET AND BOOK VALUE As of January 31, 2019

HCDE	
Book value	\$35,402,339
Market Value	\$35,402,339
Unrealized Gain/(Loss)	\$ -
Fiscal Year-to-Date Earning, HCDE Funds	\$ 227,702
HCDE PFC	
Book value	\$13,039,908
Market Value	\$13,039,908
Unrealized Gain/(Loss)	\$ -
Fiscal Year-to-Date Earning, HCDE Funds	\$ 98,593

## MONTHLY INVESTMENT REPORT (unaudited) BEGINNING AND ENDING VALUES / WAM / YIELD As of January 31, 2019

Beginning Book Value	\$ 29,423,852
Beginning Market Value	\$ 29,423,852
Beginning Weighted Average to	
Maturity	1 Day
Ending Book Value	\$ 35,402,339
Ending Market Value	\$ 35,402,339
Earnings for Period	\$61,322
Change in Book Value	\$ 5,978,486
Change in Market Value	\$ 5,978,486
Ending Weighted Average to	1 Day
Maturity	1 Day
Period Average Yield	2.391%
Period Average Benchmark **	2.385%

**Note**: The Department also maintained an average of \$4,670,436 during December 2018 to yield 0.05305% in earnings credit resulting in savings of \$1,556.39

<sup>\*\*</sup> Benchmark – 13 Week Treasury Bill at Maturity

MONTHLY INVESTMENT REPORT (unaudited)
INVESTMENT INTEREST RATES AND YIELD EARNED
FY2017-18 Compared to FY2018-19

Month	INV POOLS %			
WOTTE	FY18	FY19		
SEP	.99 - 1.04	1.97 - 2.0		
OCT	1.02 - 1.05	2.14 - 2.16		
NOV	1.04 - 1.06	2.20 - 2.22		
DEC	1.17 - 1.25	2.31 - 2.34		
JAN	1.25 - 1.32	2.38 - 2.41		
FEB	1.33 - 1.35	-		
MAR	1.5 - 1.57	-		
APR	1.63 - 1.68	-		
MAY	1.70 - 1.73	-		
JUN	1.82 - 1.92	-		
JUL	1.89 - 1.91	-		
AUG	1.91 - 1.93	-		

#### Q&A

\*\*\*

I certify that the following information is true and accurate to the best of my knowledge.

/s/ Jesus Amezcua, Ph.D., CPA, RTSBA, Assistant Superintendent for Business Services

/s/ Rosa Maria Torres, RTSBA, Chief Accounting Officer

/s/ Jaime H. Martinez, MBA, Budget and Business Analyst